শূল PETROSYS

SOFTWARE RELEASE NOTES dbMap/Web Version 2020.1

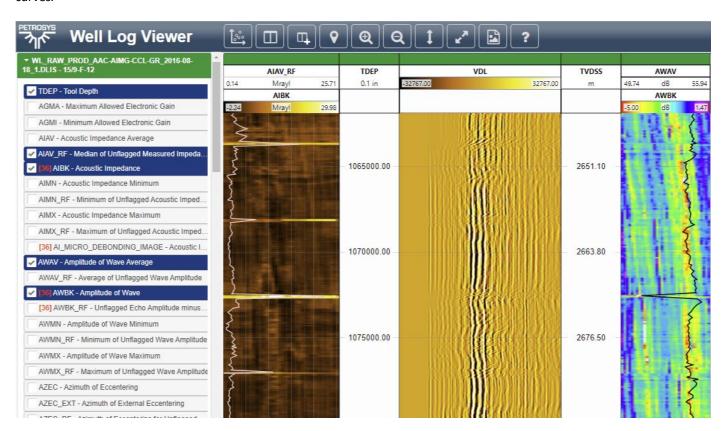


Overview

dbMap/Web 2020.1 sees the introduction of displaying Multi-value (FMI) data in the well log viewer, new data loaders for Logicom E&P REP data, production data and well test data as well as previewing SEGY EBCDIC headers and TIFF image files.

Well Log Viewer Multi-value (FMI) support

The well log viewer has been extended to display multi-value log curves such as FMI data. Users can select the gradient to use when rendering the Multi-value curves. They can also be viewed alongside or on the same track as traditional single value curves.



PLDB – Import Logicom E&P REP Format

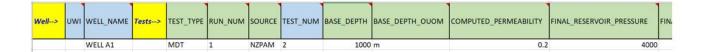
PLDB can now import data from REP exported Excel file format. This can be an easy way to help move your Prospect information into PLDB for managing multiple versions through time or migrating to PLDB.

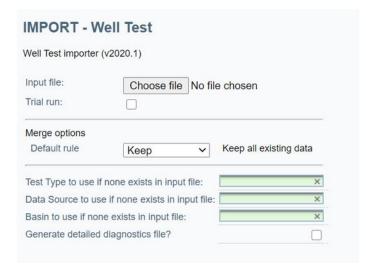
If you would like to know more information about what data can be imported and if it can be extended to support your own data and workflows please contact Petrosys support.



New Data loaders - Production data and Well Tests

In addition to the PLDB REP data loader mentioned above, dbMap/Web 2020.1 also includes new data loaders for well monthly production data and well test data with a focus on MDT tests.

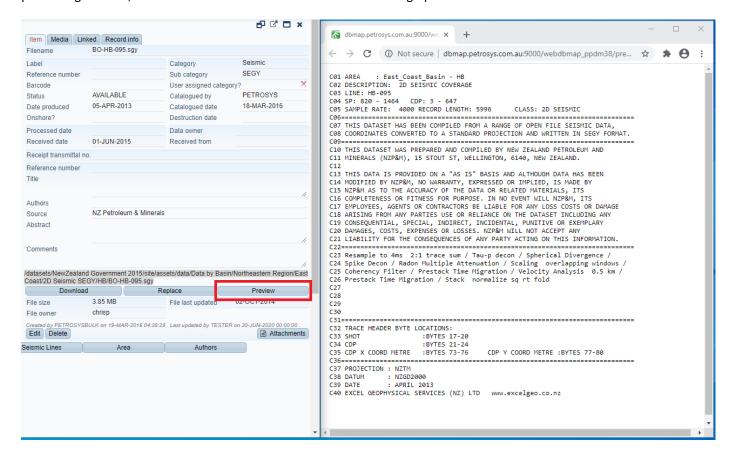




Well Monthly Produ	oction importer (v202	20.1)
Input file:	Choose file	No file chosen
Trial run:		
Merge options		
Default rule	Keep	 Keep all existing data

Preview SEGY EBCDIC Header

When viewing SEGY files that have been catalogued in Records Management, users can now press the Preview button to view the EBCDIC header information which is read dynamically from the file. This is in addition to existing functionality which allows previewing of Word, Excel and other Office documents as well as some graphical formats.

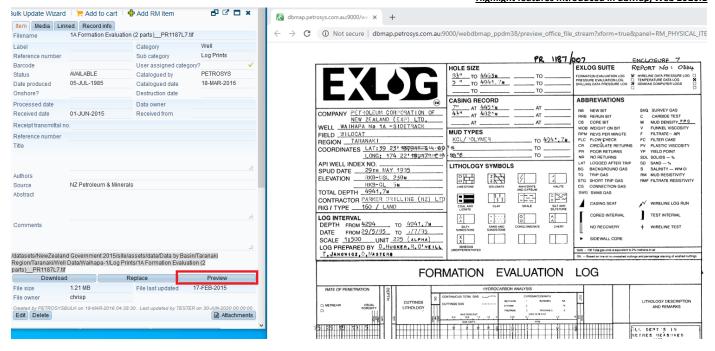


Preview TIFF Image Files

Web browsers are not able to natively display TIFF image files. When viewing TIFF files that have been catalogued in Records Management it is now possible for users to preview the files directly in the browser without having to first download the file or open in another application.

Refer to the installation notes for the 2020.1 release for more information on how to improve the performance of TIFF preview for your server.

Highlight features introduced in dbMap/Web 2020.1



Java 11

Java version naming has been through some changes in recent times. The official Long Term Support (LTS) versions of Java currently are Version 8 and Version 11. dbMap/Web continues to be supported running on Java 8 but is now also supported running on Java 11.

Petrosys Professional Services

The Petrosys Professional Services team is highly experienced with PPDM and Oil Industry workflows. We are always happy to discuss options for prioritizing specific functionality with funding, for example:

- Managing additional data types
- · Creating additional data loaders
- Tailoring dashboards.

Please contact Petrosys support if you would like to discuss.

Detailed Release Notes Summary dbMap/Web 2020.1

Enhancements

dbMap/Web - Client

- PLDB Unique constraint on play relaxed (Cairn)

 Joint Venture and Interest set changes (Santos)
- The PLDB dashboard tree filter has the same Category column as the Prospect tree filter (Cairn)

dbMap/Web - General

- 69794 SEGY EBCDIC headers can now be viewed in Records Management
- Tabbing into and out of lookup values on the screen no longer automatically opens the lookup dialog
- 73502 Well log viewer can now display of DLIS multi-trace logs
- 75691 Tiff files can now be previewed in Records management
- 76698 Water production has been added to multi-well production chart
- Data loaders now report the number of rows loaded successfully or with errors while in progress
- dbMap/Web is supported on Java 8 and Java 11
- 76980 Well log viewer can now reverse the gradient used to fill log curve displays
- Well Monthly Production data loader available in dbMap/Web
- Well Test data loader available in dbMap/Web
- Well Test list now displays the test subtype

dbMap/Web - PLDB

- 76913 Portfolio snapshots can now be deleted
- REP Excel export format data loader now available for PLDB

Detailed Release Notes Summary dbMap/Web 2020.1

Bug Fixes

dbMap/Web - Client

- PLDB Resource computation Tornado plot now works (Santos Data Hub)
- The Web GIS link has been updated to the new server and coordinates included (Santos)
- The perforation diagram is now shown as soon as the new chart window is opened (Santos)
- Resource computation is now shown on Prospect Summary report (Beach)

dbMap/Web - General

- 177401 Improved performance of the Seismic Lines / Coordinates screen
- Custom reports no longer include a red-bordered rectangle when printed from the Chrome browser to PDF
- Mapping Correct well production totals are shown on the map
- 17397 Imported polygons for Basins, Fields and Permits now show on the map
- 75095 The Save as.. button now works consistently for all panels

dbMap/Web - PLDB

- A positive value can now be entered as the Total depth (TVD SS) for a Drilling opportunity
- Editing the age sequence number of a play interval no longer copies the play interval
- PLDB Multi-scenario Initial single target computation now matches prospect roll-up
- 75871 PLDB Resource computation Changed validation of low and high values
- Remarks are now editable on the Rules reference screen
- Target dependency groups can now be created
- 72830 The joint venture security screens now show joint ventures even if they are not assigned a country
- Unit conversion button is always shown when there are units to be converted

Petrosys Release dbMap/Web 2020.1

Detailed Release Notes

dbMap/Web - Client

Enhancements

PLDB - Unique constraint on play relaxed (Cairn) 76973

The database unique constraint for Plays has been relaxed to allow the creation of plays with the same play interval, trap reservoir and closure type, but different play names.

Joint Venture and Interest set changes (Santos) 76935

Changes have been made to the dbMap Well header and PLDB prospect screens to support the new database structure for storing Joint Venture and Interest set details. This includes making use of the active flag to filter JVs and Interest sets, instead of the expiry date. The JV and Interest Set reference table screens have also been updated to show the active flag.

The PLDB dashboard tree filter has the same Category column as the Prospect tree filter (Cairn) 77405

The PLDB dashboard tree filter is now using the same column for Category as the Prospect tree filter for Cairn.

dbMap/Web - Client

Bug Fixes

PLDB Resource computation Tornado plot now works (Santos Data Hub)

76987

The PLDB Resource computation Tornado plot now works for the Data Hub database version of dbMap/Web. Previously nothing displayed in the plot area. This was due to some missing database unit reference data. In addition to fixing the missing data, the Tornado plot has been updated to better handle the case when reference data is not found.

The Web GIS link has been updated to the new server and coordinates included (Santos)

The server the Web GIS link points to has been updated and will now locate the well using its coordinates.

The perforation diagram is now shown as soon as the new chart window is opened (Santos) 76812

A bug preventing the perforation diagram from being drawn as soon as the window opens has been fixed.

Resource computation is now shown on Prospect Summary report (Beach)

76763

The Prospect summary report now shows the Resource computation data.

dbMap/Web - General

Enhancements

SEGY EBCDIC headers can now be viewed in Records Management 69794

When a SEGY file is catalogued in Records Management you can now 'Preview' the EBCDIC header information for the file. The EBCDIC header is read dynamically so always shows the latest information.

Tabbing into and out of lookup values on the screen no longer automatically opens the lookup dialog 76297

The tab key can be used to move between different input values on the screen. Previously if you 'tabbed' into a lookup input value it would automatically trigger the lookup selector dialog to open. Tabbing from one input to the next has also been improved to make data entry/navigation via keyboard more consistent.

Well log viewer can now display of DLIS multi-trace logs 73502

Multi-trace well logs from DLIS can now be displayed as raster images in the Well Log Viewer.

See the highlights section of the release notes for an example of the raster display and overlaying with other log curves.

Tiff files can now be previewed in Records management 75691

The ability to preview a TIFF image has been added to Records management.

For information on how to improve the performance of TIFF preview for your server refer to the installation notes for dbMap/Web 2020.1.

Water production has been added to multi-well production chart 76698

Water production has been added as a new series on the multi-well production chart.

Data loaders now report the number of rows loaded successfully or with errors while in progress 76770

New data loaders such as the Well Test, Well Production and Coal Core Analysis now include in their processing note a count of how many rows have been succeeded or failed in being loaded as they are processed.

dbMap/Web is supported on Java 8 and Java 11 75013

dbMap/Web continues to be supported on Java 8 and is now also supported on Java 11. There are no current plans to deprecate Java 8 for dbMap/Web.

Java has moved to releasing new versions every 6 months, but only particular versions are intended to be supported longer term and are nominated as Long Term Supported (LTS) versions.

The current LTS versions of Java are version 8 and version 11. The same download for dbMap/Web can be used with Java version 8 or version 11.

Well log viewer can now reverse the gradient used to fill log curve displays

Gradient fills in the Well Log Viewer can now be reversed. In the curve fill style properties, an option to reverse the gradient has been added.

Well Monthly Production data loader available in dbMap/Web 76571

A new data loader is now available for loading monthly well production data for PPDM based clients.

Well Test data loader available in dbMap/Web 75723

A new data loader is now available for loading well test data for PPDM based clients. It is focused on MDT test data but can load some attributes shared by other test types.

Well Test list now displays the test subtype 77160

In the list of tests for a well you can now see the test subtype as an additional column. Users can now easily see extra details such as whether a drill stem test is a casing packer or a hook wall packer.

dbMap/Web - General

Bug Fixes

Improved performance of the Seismic Lines / Coordinates screen 774

The performance of the Seismic Lines / Coordinates screen is now much improved for databases with very large numbers of coordinates.

Custom reports no longer include a red-bordered rectangle when printed from the Chrome browser to PDF 77231

A red-boarded rectangle previously appeared on PDFs generated from Custom reports in the Chrome web browser. The rectangle has been removed.

Mapping - Correct well production totals are shown on the map

77259

Fixed a bug causing incorrect production totals being shown on the map

Imported polygons for Basins, Fields and Permits now show on the map

77397

A bug preventing polygons imported through dbMap/Web being shown on the map for Basins, Fields and Permits has been fixed.

The Save as.. button now works consistently for all panels 75095

The Well test (Origin), Paly/Paleo, Pressure and RFT pretest (Santos) screens were not behaving consistently with other data screens for 'Save as'. This has been fixed so the 'Save as' button now works consistently for all screens.

dbMap/Web - PLDB

Enhancements

Portfolio snapshots can now be deleted

76913

The portfolio manager dialog now shows a delete button next to each snapshot so they can be individually deleted.

When there are no snapshots for a portfolio, a button is presented to delete the current version.

When the current version is deleted then the portfolio is automatically deleted as it has no data.

REP Excel export format data loader now available for PLDB 77079

PLDB can now import data from REP exported Excel file format. This can be an easy way to help move your Prospect information into PLDB for managing multiple versions through time or migrating to PLDB.

If you would like to know more information about what data can be imported and if it can be extended to support your own data and workflows please contact Petrosys support.

dbMap/Web - PLDB

Bug Fixes

A positive value can now be entered as the Total depth (TVD SS) for a Drilling opportunity 77338

Previously a Drilling opportunity's Total depths (TVD SS) could only be a negative number. This has been changed so either positive or negative numbers can be entered.

Editing the age sequence number of a play interval no longer copies the play interval

When editing a Play interval via the reference screens, if the age sequence number was modified then a new record was created instead of updating the existing record. This has been fixed.

PLDB Multi-scenario - Initial single target computation now matches prospect roll-up

When the resource computation is created for a prospect with a single target using the Multi-scenario compute method, the prospect resource roll-up results now match the target results. Previously some slight differences could occur, but after the target resource computation was modified the results would match the Prospect roll-up.

PLDB Resource computation - Changed validation of low and high values

75871

It is valid to have a low value (eg P90) that is higher than the high value (eg P10). Previously this was not allowed and raised a validation error preventing the values from being saved.

Remarks are now editable on the Rules reference screen 76692

Previously the remarks were not shown or editable on the Admin / Reference tables / PPDM / General reference / Rule reference screen. They are now visible and editable as they are used to show which target/prospect is included in rollups on the Prospect header / Resource summary tab.

Target dependency groups can now be created 76514

A change in configuration prevented new Prospect target dependency groups from being added. This has been fixed.

The joint venture security screens now show joint ventures even if they are not assigned a country 72830

A limit preventing joint ventures from being shown on the Admin / Security / Joint venture screens has been removed so now all joint ventures are listed even if they do not have a country assigned.

Unit conversion button is always shown when there are units to be converted 76867

Sometimes the unit conversion button that toggles between metric and imperial was not always shown on the resource calculation panels. This has been fixed.